



B PANEL360TW













Tuneable white soft light

The **B Panel360TW** is the most versatile powerful and ease of use tunable white panel on the market. It is equipped with barndoors, removable frost and gel frame. It comes with manual dimming, manual CCT and DMX. Furthermore it has high CRI (96 Ra), making this fixture ideal for theatre, photography and much more

Main features

- 2.700K 6.000K
- Dimming & CCT buttons

Applications

- Theatre
- Architainment
- Film & television
- Live entertainment
- Exhibition, museam & shops

Accessories

- Powercable
- Removable frost, intensifier and gel frame
- Barn doors
- Optional DopChoice® snapbag + grid



SPEC SHEET



Optical

Beam angle	120° fixed angle
Colours	2.700K - 6.000K
Refresh rate	1.200 - 9.000 Hz
Strobe	0-20 Hz
CRI	94,8Ra

Physical

$W \times H \times D$	550 x 320 x 150 mm 21.7 x 12.6 x 5.9 in
W x H x D packing	600 x 390 x 195 mm 23.6 x 15.4 x 7.7 in
W x H x D 2 pcs packing	620 x 420 x 420 mm 24.4 x 16.5 x 16.5 in
Net weight	8,6 kg 18.9 lbs
Gross weight	9,6 kg 21.2 lbs
Gross weight 2 pcs	19 kg 41.9 lbs
Cooling	Heat sink + air cooling

Mounting

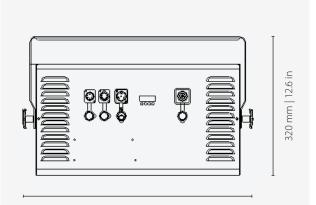
Hanging	3x 13 mm 3x 0.51 in hole
Standing	n/a
2nd suspension/safety wire	1x eye on the side top of the fixture to pass a safety wire or carabiner

Control

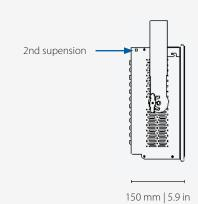
Menu	TFT display with 4 buttons
Control	DMX512, RDM, manual dimming & CCT button
DMX mode	2/3/6 channels
Dimmer mode	16-bit dimming
In/Link	XLR 5-Pin
Zoom	N/A
Movement	One hand tilt locking

Electrical

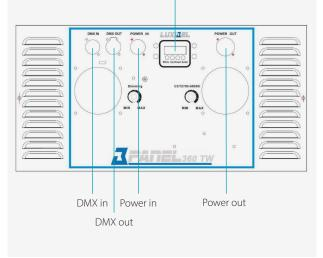
Fixture rated power	240W
LED engine	360x white SMD LED
Input power	240V ~ 50Hz Auto switching power supply
In/Link	powerCONTRUE1 max link current: 12A
IP rating	IP20



550 mm | 21.7 in



TFT display + 4 buttons





SPEC SHEET



Photometric data

